


CASEMENT HARDWARE ADJUSTMENTS

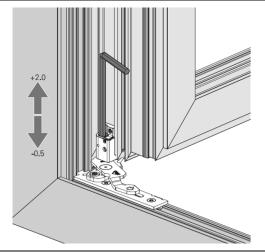
1 CASEMENT HARDWARE ADJUSTMENTS



LATERAL ADJUSTMENT (Bottom Hinge)

- 1. Open window 90 degrees.
- 2. Using a 4mm hex key, adjust the sash until the reveal to the frame is even on both sides.

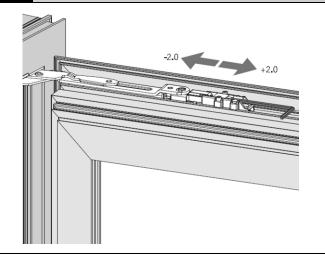
3 CASEMENT HARDWARE ADJUSTMENTS



HEIGHT ADJUSTMENT (Bottom Hinge)

- 1. Open window 90 degrees.
- 2. Using a 4mm hex key, adjust the sash until the reveal to the frame is even.

2 CASEMENT HARDWARE ADJUSTMENTS



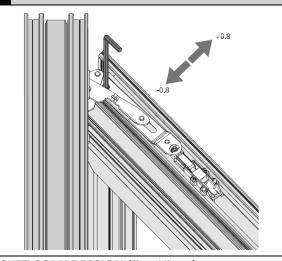
LATERAL ADJUSTMENT (Top Hinge)

- 1. Open window 90 degrees.
- 2. Using a 4mm hex key, adjust the sash until the reveal to the frame is even on both sides.

3.

1

4 CASEMENT HARDWARE ADJUSTMENTS



GASKET COMPRESSION (Top Hinge)

- 3. Open window to about 30 degrees.
- 4. Using a 4mm hex key, adjust the sash until it compresses the perimeter gasket when locked.