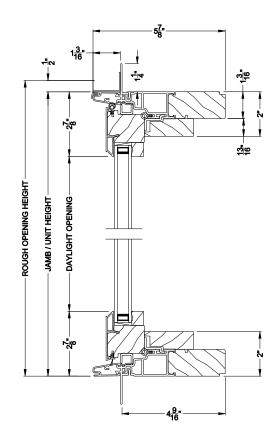
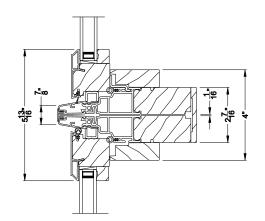
Stationary Awning Windows

Contemporary Collection™

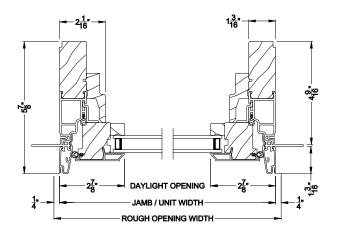
CROSS SECTION DETAILS

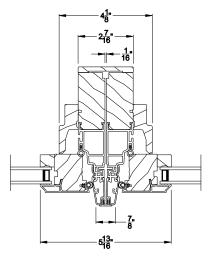




CONTEMPORARY STATIONARY AWNING WINDOW Vertical Section - Transom Stack over Stat Awning

CONTEMPORARY STATIONARY AWNING WINDOW (8211) Vertical Section - Shadow-Line Frame





CONTEMPORARY STATIONARY AWNING WINDOW (8211)

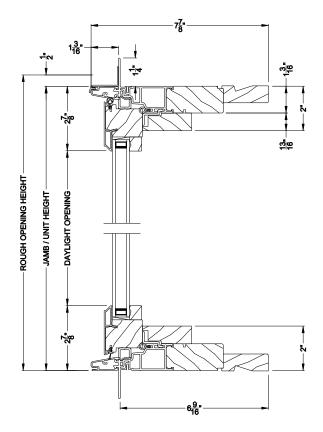
Horizontal Section - Shadow-Line Frame

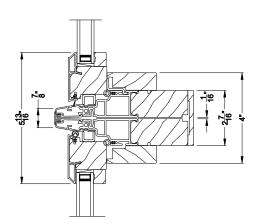


Contemporary Collection™

Stationary Awning Windows

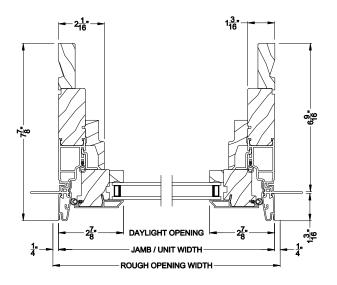
CROSS SECTION DETAILS

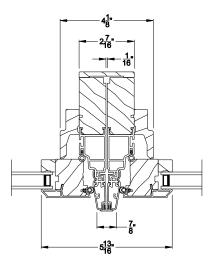




CONTEMPORARY STATIONARY AWNING WINDOW Vertical Section - Transom Stack over Stat Awning

CONTEMPORARY STATIONARY AWNING WINDOW (8211) Vertical Section - Shadow-Line Frame - 6-9/16" jamb





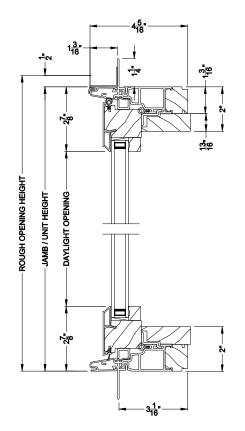
CONTEMPORARY STATIONARY AWNING WINDOW (8211) Horizontal Section - Shadow-Line Frame - 6-9/16" jamb

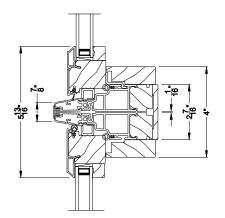
CONTEMPORARY STATIONARY AWNING WINDOW Horizontal Mull Section

Stationary Awning Windows

Contemporary Collection™

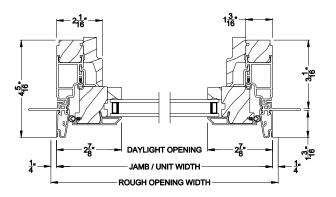
CROSS SECTION DETAILS

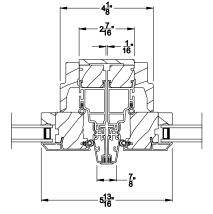




CONTEMPORARY STATIONARY AWNING WINDOW Vertical Section - Transom Stack over Stat Awning

CONTEMPORARY STATIONARY AWNING WINDOW (8211) Vertical Section - Shadow-Line Frame - 3-1/16" jamb





CONTEMPORARY STATIONARY AWNING WINDOW (8211)

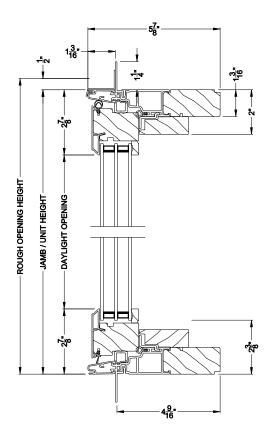
Horizontal Section - Shadow-Line Frame - 3-1/16" jamb

CONTEMPORARY STATIONARY AWNING WINDOW Horizontal Mull Section

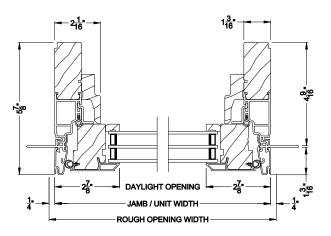
Stationary Awning Windows

Contemporary Collection™

CROSS SECTION DETAILS



CONTEMPORARY STATIONARY AWNING WINDOW (8211) Vertical Section - Energy Sash



CONTEMPORARY STATIONARY AWNING WINDOW (8211) Horizontal Section - Energy Sash