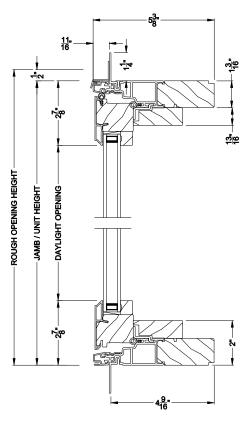
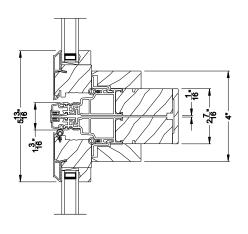
Weather Shield®

Contemporary Collection™

Stationary Awning Windows CROSS SECTION DETAILS



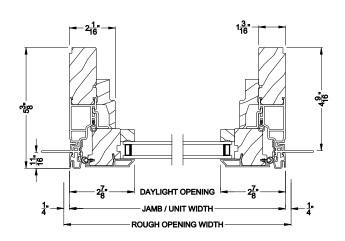


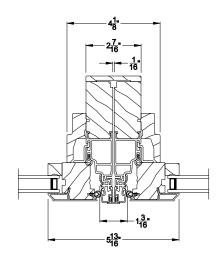
CONTEMPORARY STATIONARY AWNING WINDOW

Vertical Section - Transom Stack over Stat Awning

CONTEMPORARY STATIONARY AWNING WINDOW (8216)

Vertical Section - Flush Frame





CONTEMPORARY STATIONARY AWNING WINDOW

Horizontal Mull Section

CONTEMPORARY STATIONARY AWNING WINDOW (8216)

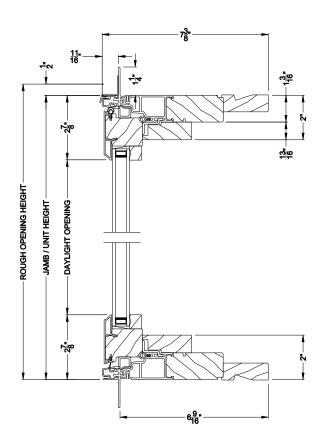
Horizontal Section - Flush Frame

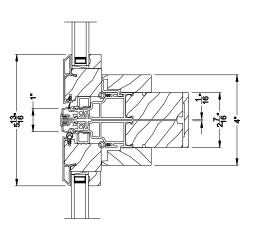
Note: All dimensions are approximate. Weather Shield reserves the right to change specifications without notice.

Weather Shield®

Stationary Awning Windows CROSS SECTION DETAILS

Contemporary Collection™

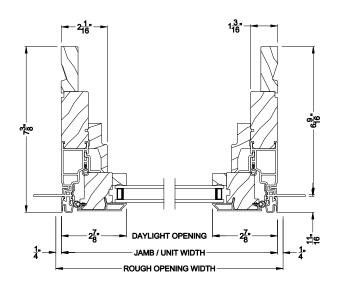


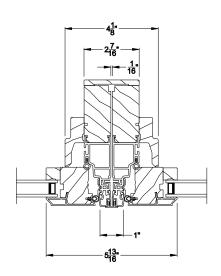


CONTEMPORARY STATIONARY AWNING WINDOW Vertical Section - Transom Stack over Stat Awning

CONTEMPORARY STATIONARY AWNING WINDOW (8211)

Vertical Section - Flush Frame - 6-9/16" jamb





CONTEMPORARY STATIONARY AWNING WINDOW (8211)

Horizontal Section - Flush Frame - 6-9/16" jamb

CONTEMPORARY STATIONARY AWNING WINDOW Horizontal Mull Section

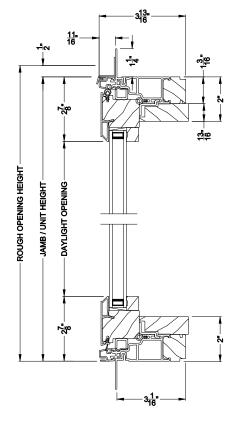
Note: All dimensions are approximate. Weather Shield reserves the right to change specifications without notice.

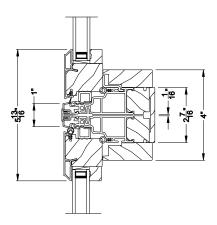
www.weathershield.com Weather Shield Windows and Doors REV 3/20

Weather Shield®

Stationary Awning Windows CROSS SECTION DETAILS

Contemporary Collection™

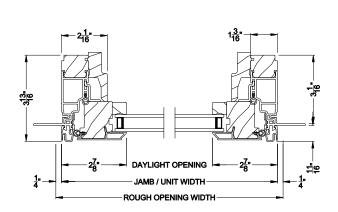


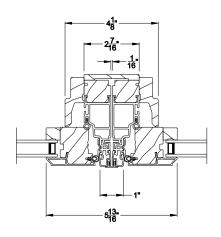


CONTEMPORARY STATIONARY AWNING WINDOW Vertical Section - Transom Stack over Stat Awning

CONTEMPORARY STATIONARY AWNING WINDOW (8211)

Vertical Section - Flush Frame - 3-1/16" jamb





CONTEMPORARY STATIONARY AWNING WINDOW (8211)

Horizontal Section - Flush Frame - 3-1/16" jamb

CONTEMPORARY STATIONARY AWNING WINDOW Horizontal Mull Section

Note: All dimensions are approximate. Weather Shield reserves the right to change specifications without notice.

www.weathershield.com Weather Shield Windows and Doors REV 3/20